## **Background & Methodology**

As of 13 April, more than 4.7 million refugees have reportedly fled Ukraine, with 417,650 refugees arriving in the Republic of Moldova, around 100,00 of whom have remained in the country (UNHCR). To respond to their needs, the Moldovan authorities have established 100 Refugee Accommodation Centres (RACs) across the country. As of 13 April, centres have the capacity to host a total of 8,893 refugees, and are currently hosting 4,488 refugees.

To understand the needs of these centres, the National Agency for Social Assistance (ANAS), with the support of UNHCR, ACTED, and REACH, conducted key informant interviews (KIIs) with purposefully selected RAC focal points who reported on the situation in the centres. Data collection took place on 6 April through phone interviews. This factsheet presents the main requests from 90 assessed RACs. Findings should be considered indicative.

## **Reported capacity of RACs**

# of people that can be hosted at the 100 RACs: 8,893

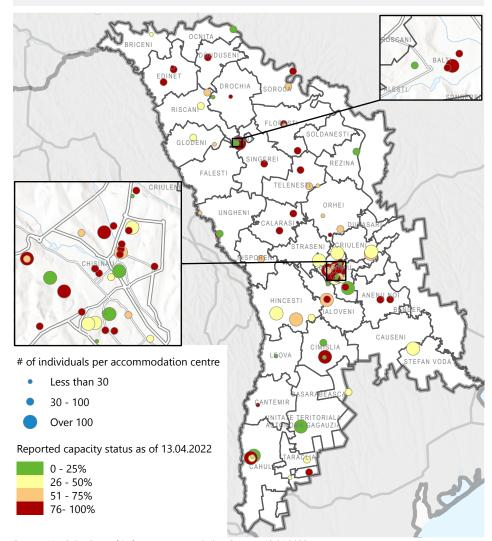
## 4.488\*

4,416

# of people that are currently being hosted at the RACs

# of places available at the RACs

#### **RAC Locations**



Source: ANAS, Registry of Refugee Accommodation Centres, 13.04.2022

# **Key information**

% of assessed RACs with the following vulnerable groups currently present

Pregnant and lactating women 19% Persons with disabilities 27% Persons with serious medical conditions

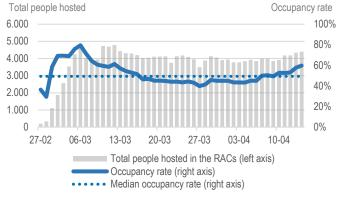
Estimated % of people currently hosted at the assessed RACs who are infants, children, or older persons



#### % of RACs by hosting capacity (out of 100 RACs)

49%	27%	24%
20-50	51-100	More than
people	people	100 people

#### People hosted in RACs since receiving approval to open



Source: ANAS, Registry of Refugee Accommodation Centres, 13.04.2022





<sup>\*</sup> Several RACs are hosting more individuals than their stated hosting capacity.

## **Most Requested Items from RACs**

Below is an overview of items most frequently requested by RACs during structured phone interviews with KIs. It should be noted that in view of the high rotation of refugees going in and out of RACs, the requested items are based on ongoing requirements for normal RAC functioning. These requests do not necessarily mean RACs do not currently have the requested items. Rather, these requests may be based on forward looking considerations about maintaining steady supplies. Hot meals have been distributed by the government, UN agencies, NGOs and local organisations, and no major shortages of essential food items have been reported.

	% of assessed RACs requesting items in:					Percentage point change	
Types of item	14 March round	22 March round	31 March round	6 April round	Current round	since previous round	
Hygiene items (personal care)	78%	38%	37%	41%	19%	-22%	
Cleaning items	78%	41%	43%	49%	28%	-21%	
Appliances (e.g. (() microwaves, fridges, washing machines)	71%	27%	36%	36%	18%	-18%	
Sleeping items	65%	30%	26%	31%	13%	-18%	
Infant products	52%	26%	29%	28%	9%	-11%	
First aid supplies	52%	29%	28%	19%	5%	-14%	
Clothing	35%	21%	24%	28%	14%	-14%	
persons and people with disabilities	13%	5%	10%	4%	2%	-6%	





#### Infrastructure-Level Data

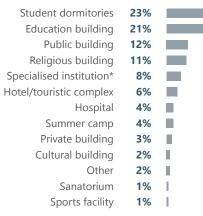
# Building Information

% of assessed RACs by type of centre

Long stay centres (>72 hours) **80%**Short stay centres (<72 hours) **20%** 



### % of assessed RACs by type of building



<sup>\*</sup>Specialised institutions include facilities normally used to provide services for people with disabilities or mental health issues

# **4%** of assessed RACs reportedly need to return to their previous usage, in the following timeframe:



Number of people involved in RAC activities at the assessed RACs (employed staff, volunteers, etc)

per centre on average

# Internet and Connectivity



In 98% of assessed RACs, centre managers have access to the internet



In 94% of assessed RACs, there is free internet access for hosted people

# Access to Education Services



In 93% of assessed RACs, hosted children reportedly have access to education services

# Raionul-Level Information

Raionul	#RACs	Capacity	People hosted	Spaces available	Capacity level
Anenii Noi	3	106	90	27	85%
Balti	4	342	253	89	74%
Basarabeasca	1	60	25	35	42%
Briceni	1	25	9	16	36%
Cahul	4	416	190	226	46%
Calarasi	2	100	89	11	89%
Chisinau	34	4422	1946	2476	44%
Comrat	2	190	90	100	47%
Cimislia	3	200	95	105	48%
Criuleni	2	350	153	197	44%
Donduseni	1	60	56	4	93%
Drochia	2	40	19	21	48%
Dubasari	1	228	125	103	55%
Edinet	3	112	104	8	93%
Falesti	1	80	77	3	96%
Floresti	2	68	53	15	78%
Glodeni	2	102	44	58	43%
Hincesti	4	420	223	197	53%
laloveni	3	265	187	78	71%
Leova	1	25	5	20	20%
Nisporeni	1	100	50	50	50%
Ocnita	1	60	7	53	12%
Orhei	4	200	99	101	50%
Rezina	1	44	0	44	0%
Riscani	2	60	34	26	57%
Singerei	1	90	85	5	94%
Soroca	2	120	82	38	68%
Stefan Voda	1	115	46	69	40%
Straseni	2	200	64	136	32%
Taraclia	3	75	41	34	55%
Telenesti	3	118	89	29	75%
Ungheni	3	100	58	42	58%

Source: ANAS, Registry of Refugee Accommodation Centres, 13.04.2022



