



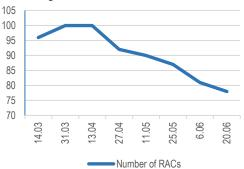
Moldova: Refugee Accommodation Centre (RAC) Weekly Needs Monitoring

Update as of 20.06.2022

Background & Methodology

- Key informant interviews were conducted with purposefully-accepted RAC focal points who reported on the situation in the 78 centres.
- Data collection took place on 20 June through phone interviews
- Findings should be considered indicative

Weekly RACs number



Reported capacity of RACs

6635 total available places



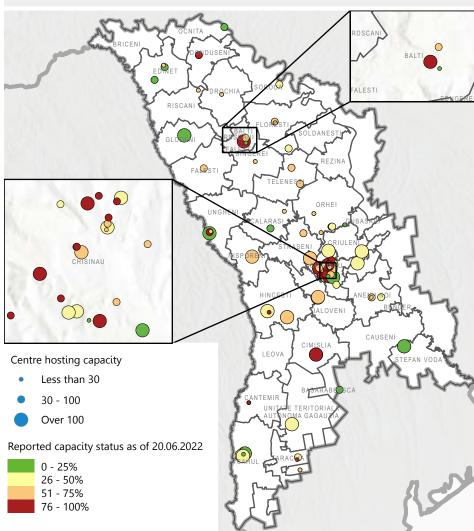
% of assessed RACs with the following vulnerable groups currently present

Pregnant and lactating women
Persons with disabilities
Persons with serious medical conditions

0%

Persons with serious medical conditions

Locations of RACs



Source: ANAS, Registry of Refugee Accommodation Centres, 20.06.2022

Top three needs of the RACs as of 20.06.22

Hygiene items	14%	
Cleaning items	13%	
Appliances	10%	

% of RACs by hosting capacity (out of 78 RACs)

48%	27%	25%
20-50	51-100	More than
people	people	100 people

Key information

Proportion of residents by gender

Female	67%
Male	33%

Proportion of residents by age

 Infants 0-2 years old
 5%

 Children 2-18 years old
 36%

 Older persons (65+)
 10%

 People 19-65 years old
 49%

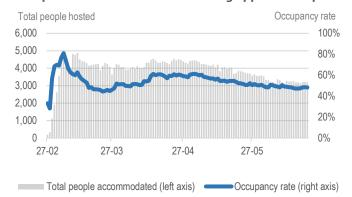
Proportion of residents by nationality

Ukrainians 86% Other 14%

Round-specific findings

- No RACs closed this week, and the number of residents increased by 82
- Requests for appliances increased, including special requests for office items

People hosted in RACs since receiving approval to open



Source: ANAS, Registry of Refugee Accommodation Centres, 20.06.2022

Most Requested Items from RACs

Below is an overview of items most frequently requested by RACs during structured phone interviews with KIs. It should be noted that in view of the high rotation of refugees going in and out of RACs, the requested items are based on ongoing requirements for normal RAC functioning. These requests do not necessarily mean RACs do not currently have the requested items. Rather, these requests may be based on forward looking considerations about maintaining steady supplies. Hot meals have been distributed by the government, UN agencies, NGOs and local organisations, and no major shortages of essential food items have been reported.

	% of assessed RACs requesting items in:					Percentage point change	
Types of item	18 May round	25 May round	6 June round	16 June round	Current round	since pr	evious
Hygiene items (personal care)	22%	16%	12%	13%	14%	1	+1%
Cleaning items	22%	15%	12%	13%	13%	-	0%
Appliances (e.g. (() microwaves, fridges, washing machines)	16%	15%	13%	4%	10%	1	+6%
Sleeping items	9%	10%	5%	4%	6%	1	+2%
infant products	10%	8%	5%	7%	4%	ţ	-3%
First aid supplies	11%	7%	3%	3%	5%	↑	+2%
Clothing	12%	13%	5%	9%	5%	ţ	-4%
Items for older persons and people with disabilities	3%	3%	0%	1%	0%	+	-1%

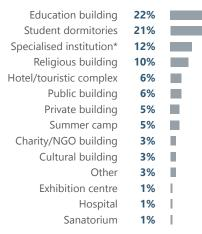






Building Information

% of assessed RACs by type of building



^{*}Specialised institutions include facilities normally used to provide services for people with disabilities or mental health issues

17% of assessed RACs reportedly need to return to their previous usage, in the following timeframe:

In less than one month	8%
In 1-2 months	3%
In 3-6 months	6%
Not sure	34%
Do not need to return to	49%
previous use	

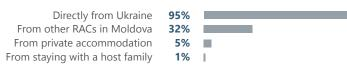


Number of people involved in RAC activities at the 694 assessed RACs (employed staff, volunteers, etc)

per centre on average

%→ Origins and intentions

Most frequent places of origin of people arriving at the RACs as reported by KI 1



Most frequent destination of people leaving the RACs as reported by KI ¹



¹ Multiple responses permitted. The sum might exceed 100%.

Average stay in the RACs



Raionul-Level Information

Raionul	#RACs	Capacity	# People hosted	Spaces available	Capacity level
Anenii Noi	3	106	49	57	46%
Balti	3	246	164	82	75%
Basarabeasca	1	60	11	49	
Cahul	4	416	130	286	29%
Calarasi	2	100	29	71	35%
Cantemir	0	0	0	0	N/A
Causeni	0	0	0	0	N/A
Chisinau	27	2804	1561	1243	63%
Cimislia	1	120	91	29	76%
Comrat	2	190	64	126	47%
Criuleni	1	220	71	149	32%
Donduseni	1	70	61	9	87%
Drochia	1	20	14	6	70%
Dubasari	1	228	59	169	26%
Edinet	3	112	35	77	37%
Falesti	1	80	49	31	61%
Floresti	2	68	33	35	52%
Glodeni	1	130	30	100	23%
Hincesti	3	320	154	166	62%
Ialoveni	2	245	107	138	46%
Leova	0	0	0	0	N/A
Nisporeni	1	100	69	31	69%
Ocnita	1	60	4	56	7%
Orhei	4	120	49	71	55%
Rezina	0	0	0	0	N/A
Riscani	1	30	16	14	53%
Singerei	1	30	16	14	53%
Soldanesti	0	0	0	0	N/A
Soroca	1	80	33	47	41%
Stefan Voda	1	115	25	90	22%
Straseni	2	200	112	88	55%
Taraclia	2	55	32	23	66%
Telenesti	2	90	57	33	63%
Ungheni	3	200	80	120	78%

Source: ANAS, Registry of Refugee Accommodation Centres, 20.06.2022





